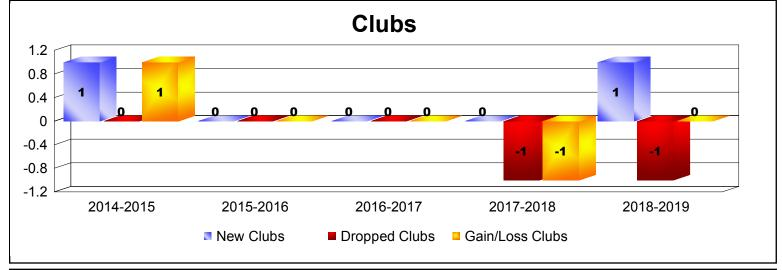
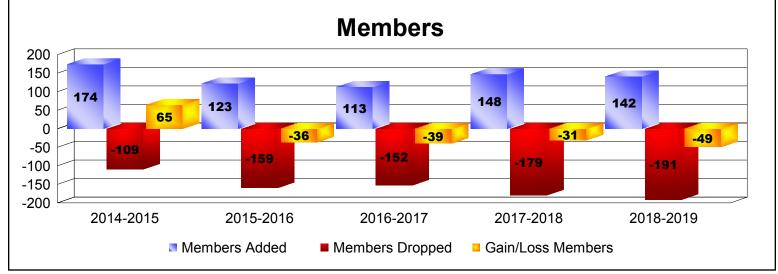
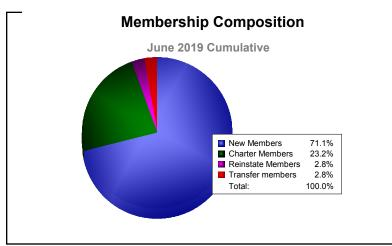
District 13 OH2

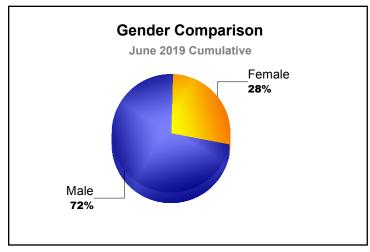
As of June 2019 Cumulative

Year	New Clubs	Dropped Clubs	Gain/ Loss Clubs	New Members	Charter Members	Reinstate Members	Transfer Members	Total Member Added	Total Members Dropped	Gain/ Loss Members
2014-2015	1	0	1	125	35	5	9	174	-109	65
2015-2016	0	0	0	114	0	3	6	123	-159	-36
2016-2017	0	0	0	105	0	5	3	113	-152	-39
2017-2018	0	-1	-1	139	1	4	4	148	-179	-31
2018-2019	1	-1	0	101	33	4	4	142	-191	-49
Average	0	0	0	117	14	4	5	140	-158	-18









MBR0065 Page 1 of 1 10/3/2019 3:10:28PM